

Introduction

This job aid describes the steps necessary to review/update your direct deposit information in OneUSG Connect.

Instructions

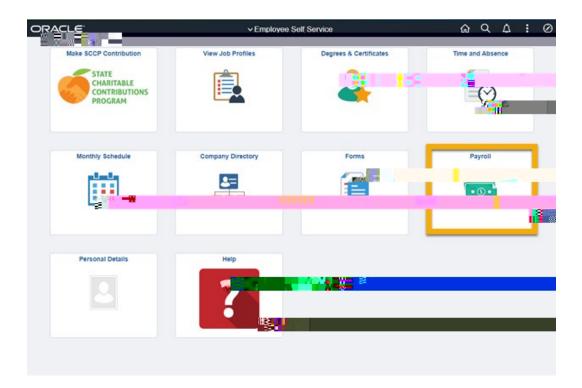
1. Log into OneUSG Connect.

Navigation:

Employee Self Service > Payroll > Direct Deposit

2. Click on the Payroll tile.

Note: Employee Self Service tile options may vary depending on your employee type.



3. On the Payroll Dashboard click the Direct Deposit tile.



4.	Review	vour existir	ng Direct	Deposit	information.

Notes:

- a. **Remaining Balance:** The account that will be sent to PeopleSoft Financials for Travel & Expense reimbursements.
 - x All employees must have at least one (1) **Remaining Balance** deposit type.
 - x If the Remaining Balance account has a Payment Method of "Check", no



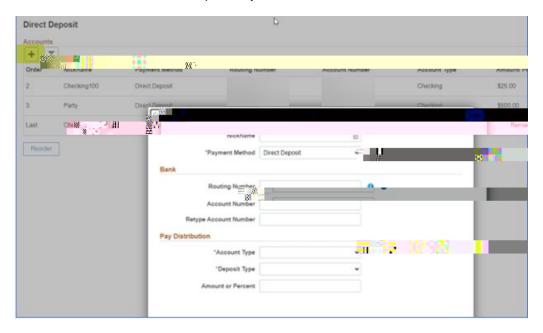
- d. When you open a new bank account you will need to change the **Payment Method** back to "Direct Deposit" and add the new bank account information.
 - x Select the Remaining Balance account row.
 - x For **Payment Method**



- c. Once the **Edit Account** window opens, add the new bank account information.
- d. Click Save.
- e. Next, click the aTpBDC -078o041.1 (k)]835976 0 Td[0. (Tp)Td12.3 (peo[+ (h()0 Tc 0 T6.3 (c)590 T6.3 (c)

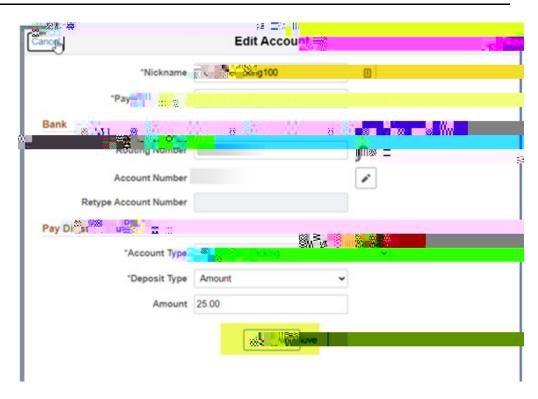


- x Account Number.
- x Account Type.
- x Deposit Type select whether the deposit is based on a set "Amount" or a "Percent" of your net pay and enter the corresponding value.
- d. Click **Save** when finished editing and the account will automatically update.
- 9. Add a Direct Deposit Account.
 - a. On the **Direct Deposit Accounts** page, click the plus sign [+] to add a new direct deposit account.
 - b. The Add Account window will open for you to add the bank account information.



- c. Add the following direct deposit account information:
 - x Nickname.
 - x Routing Number.
 - x Account Number.
 - x Account Type.
 - x **Deposit Type** select whether the deposit is based on a set "Amount" or a "Percent" of your net pay and enter the corresponding value.





- d. Click **Yes** to confirm you are sure you want to remove the account.
- e. The account will automatically be removed from your **Direct Deposit Accounts** list.